

# Phytochemical analytical techniques Chromatography Spectroscopy

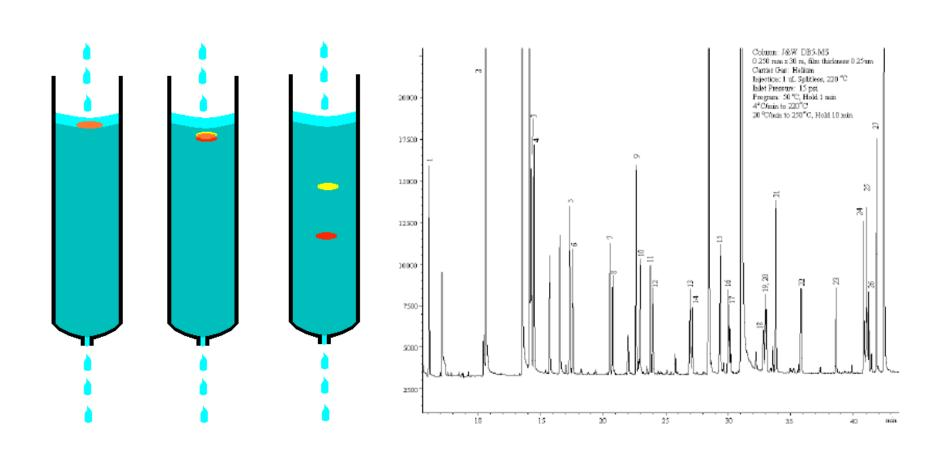
By: Mrs.M.Vani,
Dept. of Pharmacognosy & phytochemistry,

Vijaya Institute of Pharmaceutical Sciences for Women, Enikepadu, Vijayawada

## Chromatography

- The separation of components in a mixture that involves passing the mixture dissolved in a "mobile phase" through a *stationary phase*, which separates the analyte to be measured from other molecules in the mixture based on differential partitioning between the mobile and stationary phases
- Column, thin layer, liquid, gas, affinity, ion exchange, size exclusion, reverse phase, normal phase, gravity, high pressure

## Chromatography



## High Pressure (Performance) Liquid Chromatography - HPLC

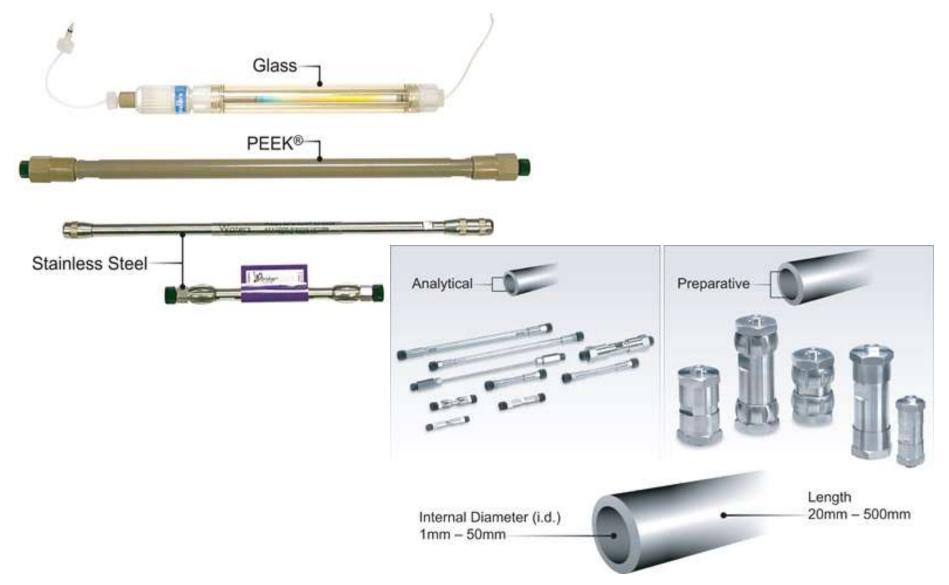
- Developed in 1970's
- Uses high pressures (6000 psi) and smaller (5 mm), pressure-stable particles
- Allows compounds to be detected at ppt (parts per trillion) level
- Allows separation of many types of polar and nonpolar compounds



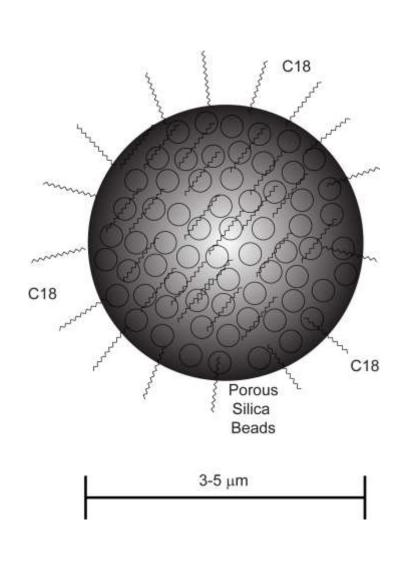
#### **HPLC Modalities**

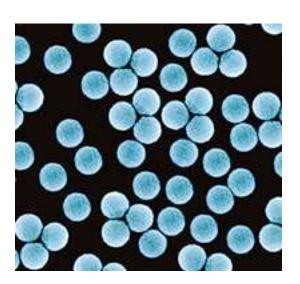
- Reversed phase for separation of non-polar molecules (non-polar stationary phase, polar mobile phase)
- Normal phase for separation of non-polar molecules (polar stationary phase, nonpolar/organic mobile phase)
- HILIC hydrophilic interaction liquid chromatography for separation of polar molecules (polar stationary phase, mixed polar/nonpolar mobile phase)

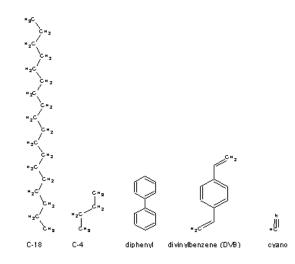
### **HPLC Columns**

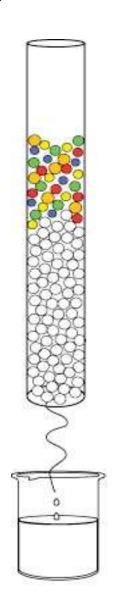


#### Reverse Phase Column

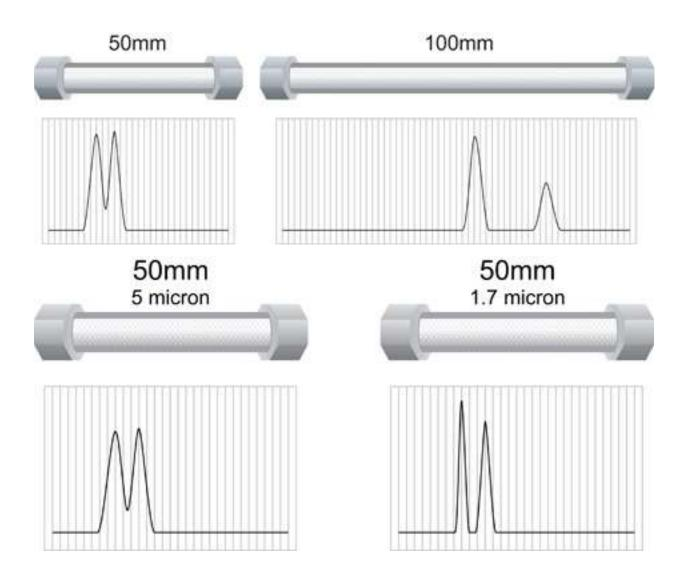




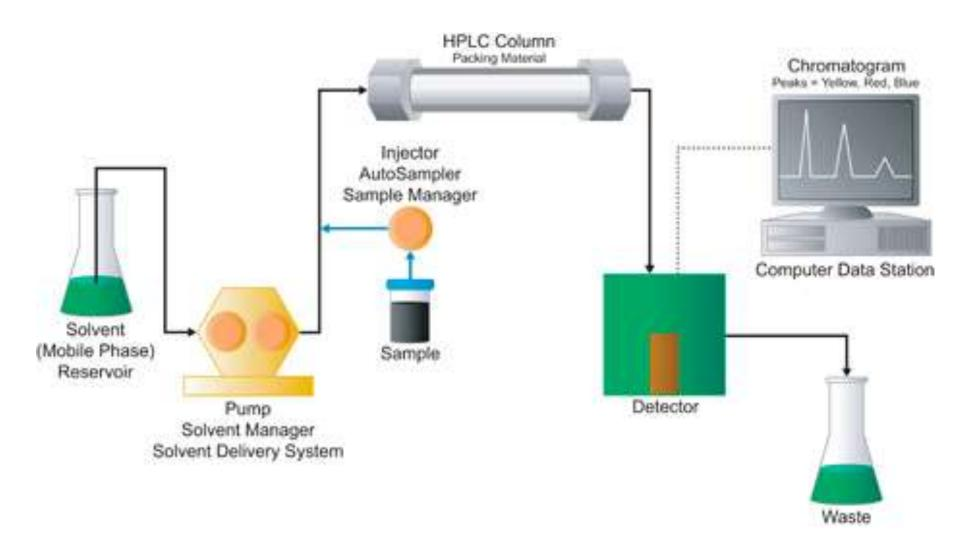




## **HPLC Separation Efficiency**



#### **HPLC Schematic**



#### **Gradient HPLC Schematic**

